



Photography of the metal structure, Storage, Nodularity measuring equipment by the image analysis

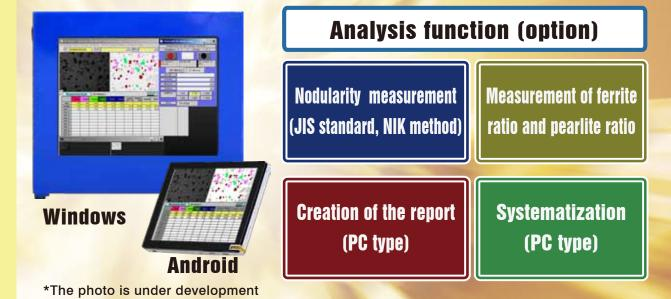


Speculum image Storage of the metal structure

Media output of Photography data (USB Flash memory, SD Flash memory)




\*The above is a constitution example.

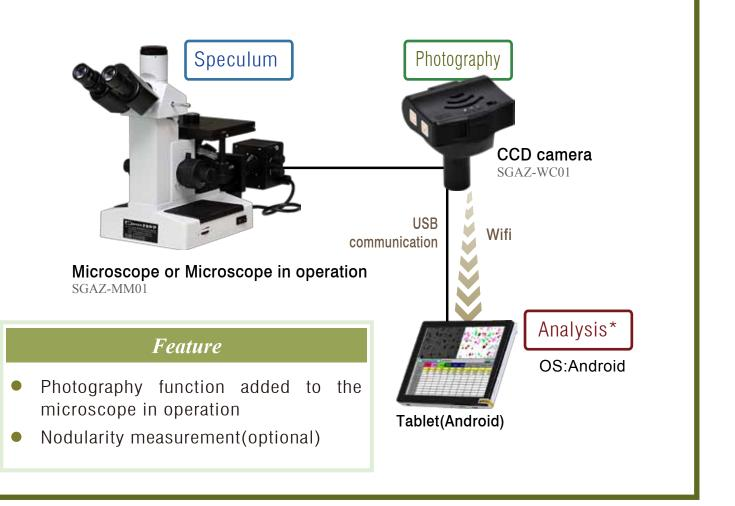


### 1. PC type - A

#### Laboratory

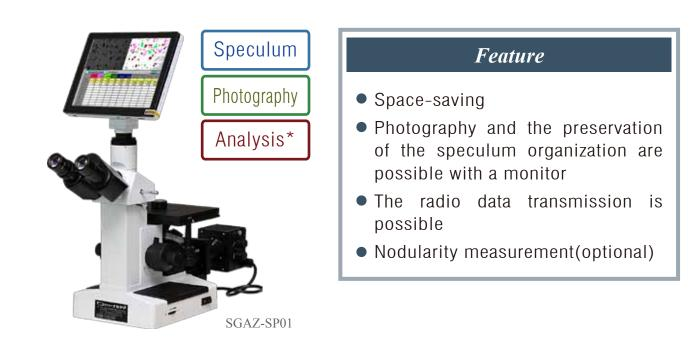


# 3. Tablet type



## 4. Built-in type (Dedicated Tablet)

### Laboratory



### Specification

	Dedicated PC
Туре	SGAZ-PC01
Dimensions	W410×H360×D155 mm (Except for the Pedesta)
Weight	12kg
monitor	15 inche touch panel (supersonic type)
0\$	Windows Embedded
Storage memory	8GB
Interface	USB2.0 、RS232 、VGA
Power source	AC100-240V



### **Built-in type**

Туре	SGAZ-SP01
Dimensions	W220×H210×D62 mm
Weight	About 11kg
monitor	8 inche touch panel
05	Android
Interface	HDMI、SDX
Power source	Exclusive AC adapter (battery nothing)



Microscope (Laboratory)

Туре	SGAZ-MM01
Dimensions	W220×H175×D62 mm
weight	10kg
<b>Objective lens</b>	×10、×20、×40、×100
light source	Halogen (dimmer)
Power source	AC100-240V

SGAZ-WC01

230g

W90×H80×D65 mm




### **Microscope** (Site)

Туре	SGAZ-MC01
Dimensions	W200×H305×D100 mm
weight	About 4kg
Total magnification	×100
light source	LED (dimmer)
Power source	AC100-240V



Please refer for the specifications of the Android tablet.



**Dimensions** 



Haed Office 3-37-22 Kodama, Nishi-ku, Nagoya-City 451-0066 Japan Tel:+81-52-521-1171 Fax:+81-52-521-1180 E-mail: info@nakayama-meps.co.jp

Wired: USB

November, 2012 1st edition April, 2016 3rd edition

Website; http://www.nakayama-meps.co.jp/

Eastern Japan business office Tel: +81-24-545-6588 Fax: +81-24-544-6588



Type

weight